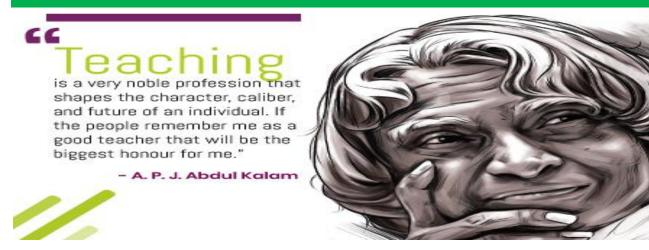


# **DELHI PUBLIC SCHOOL, FIROZABAD**

Under the Aegis of Delhi Public School Society, New Delhi

(Senior Secondary) Affiliated to CBSE New Delhi (Code: 2133064)

#### NEWSLETTER CLASS- UKG SEPTEMBER 2022



Dear Parents and Learners, Greetings!

September is a wonderful month. The weather is not as hot as it is in summer and the rainy season has almost gone. The air getting a little brisk. We have now entered September seeking the blessings of lord Ganesh with the plea that he will bless our children with the curiosity to gain knowledge and wisdom. In DPS Firozabad we have a firm belief that education should be collaborative, inclusive, and innovative. Our endeavour and heartly desire is to provide all that is best in an interesting way for our students and that's what make us unique. This month is full of fun-filled learning starting with the celebration of Teacher's day—commemorating the birth of prodigy Dr. Sarvepalli Radhakrishnan to many more events like Declamations, excursions etc. Henceforth be ready to join us for the plethora of activities planned ahead.

#### ALL THE BEST




# VALUE OF THE MONTH -- Honesty & Truthfulness

# 1. The Lion and the Mouse

Never underestimate anyone!

Once upon a time, a lion was taking a blissful nap in the forest. A mouse that was passing by saw the lion and started running up and down the lion for fun. Disturbed from his nap, the lion caught hold of the mouse and threatened to kill it.



"Please don't kill me" begged the mouse. "Spare my life and I will repay you for the favor one day", the mouse whimpered. The lion was amused by the thought of a little mouse helping the King of the forest but let the mouse go out of kindness.

After a few days, the lion gets caught in a net laid down by a hunter. No matter how hard he tries, the lion fails to free himself from the net. The lion's roars of frustration and helplessness are recognized by the same mouse to whom the lion showed mercy. The mouse finds the lion and gnaws the net until it comes apart. The lion thanked the mouse and felt silly for ever doubting its capabilities to help him.

**Moral of the story:** *No act of kindness is ever wasted and no one should be judged based on their appearance.* 

# **THEME OF THE MONTH -- "ANIMAL'S WORLD**

#### PETS & CHILDREN ------

Pets are part of many children's lives. Parental involvement, open discussion, and planning are necessary to help make pet ownership a positive experience for everyone. A child who learns to care for an animal, and treat it kindly may get invaluable training in learning to treat people the same way.



#### **SYLLABUS OF THE MONTH**

#### ORAL

English - Phonics and recognition -Aa to Zz

Story-4 (Ants at the camp) and its words

Sight words- 2 letters(is,in,if,it,on,of,or,as,an,am,at,by ,my,up,us,be,he,we)

3 letters-can,was,and, the,all,but,you,yes,she,not,did,has,ha d,his,him,her

vowel (a,e,i,o,u)sound words

#### <u>HINDI-</u>

**मौखिक**–स्वर व व्यंजन

चार अक्षरों के अमात्रिक शब्द व उनके वाक्य

लिखित–

पहले व बाद के अक्षर

कविता व कहानियाँ

Plant life & Animal life

- 1) Animals and their young ones
- 2)Homes of animals
- 3) Sounds of animals
- 4) Usefulness of farm animals
- 5)Flowers name in written

Maths-\*Written Counting and recognition 1 to 70

Pre-maths concept -first-last, high-low,

months name,

number names-4-Four to 6-Six

ART & CRAFT-<u>Paper Bird</u> <u>Coloring</u> <u>Book Activity</u> <u>Spong Painting</u>


**PHYSICAL EDUCATION- Teaching** Aquatics Skills - Learn to Swim. Games and Activities to teach Basic Skills of Aquatics. Water Femilirization : (i) Sit on the poolside without hesitation. (ii) Safely entry in the pool (iii) Safely exit from the pool Aquatics Skills: (i) Sit on the edge of the pool and kick with your feet in the water. (ii) Cycling with tubes (iii) Back Floating with tubes (iv) Submerges into water (v) Wash your Face, Hands, and Shoulder





# **MEAL PLAN- BON APPETITE** Eat healthy- Stay Fit

A healthy diet and regular physical activity can stabilize energy, sharpness of the mind and improve one's mood –thus allowing children to maximize their potential both inside and outside the school. **The good news is – it doesn't have to be difficult either**! Instilling healthy habits in kids requires a team effort. Let's begin afresh yet again with another set of menu to add variety to your taste buds! Kindly follow the same to enjoy the nutrition of all the food components in your daily diet



## Day 1 Monday: Veg sandwich, Biscuits

An easy sandwich, that kids would love with cheese and vegetables. Choose fiber-rich bread and digestive biscuits for a healthier choice. You can choose any sandwich spread also like Mayonnaise, Peanut butter also, of your kid's liking.

{With this kids will get --Carbs, protein, green vegetables and sugar, fibers etc..}

# Day 2 Tuesday:

Roti, Paneer butter masala or Any other paneer recipe, Cucumber salad and Cashew biscuits

Paneer with rich buttery gravy goes well with the soft rotis, that will be kid's favorite!

{With this, Kids will get Carbs, protein, fat, Vitamins and fibers-}

#### Day 3 Wednesday:

#### Pav Bhaji, plain or jiggery coated dry fruits

Mixed veggies cooked with masalas and topped with butter chopped onion and lemon juice with pillow-soft buns! You can chop the veggies the day before and use burger buns also.


{With this, kids will get- Carbs, protein, fat, Vitamins and fibers-}

#### Day 4 Thursday:

# Channa pulao or chole--Rice, Apples or fruit salad

Soak basmati rice and chana overnight and morning you can make this pulao easily! With a little bit prior preparation you can make chole-rice as well. Healthy for your kids too!!

{With this kids will get--carbs, protein, vitamins , minerals and fibers }



## Day 5 Friday:

Any fermented dish,--Idli and sambhar, dhokla, uttapam and coconut chatni etc.. These will improve your child's digestive system and keep him healthy.

{With this kids will get--carbs, protein, vitamins ,minerals and fibers

# **MEAL PLAN-**

Eat healthy, feel healthy & keep yourself healthy

Crunch & Sip is a set time in preprimary & primary wings for students to 'refuel' on vegetables, salad, and fruit and 'rehydrate' with water. Students who are not hungry and are well hydrated perform better in the classroom, show increased concentration, and are less likely to be irritable and disruptive.

Healthy Fruits Break Options--

# Say No!!!!! to Junk food

S.	Туре	Ingredients	Quantity	Look at
No. 1. 2.	Healthy Roasted Seed Mix Dry Fruit Mix	1 cup (150 gms) Sunflower seeds+1 cup (150gms) Pumpkin seeds+1 cup (150gms) Flax seeds+1/2 cup (75gms) White sesame seeds+1/2 cup (75 gms) black sesame seeds Cashew + Almonds+ Pistachio +Dates+Raisins +any other dry fruit	1.5 serving spoon 2 serving spoon	Me Lefoodfinda.com
3.	Fruit mix or any seasonal fruit	<sup>1</sup> / <sub>4</sub> Cup Apple +1/4 +Banana+ <sup>1</sup> / <sub>4</sub> cup Papaya + <sup>1</sup> / <sub>2</sub> tsp soaked Chia seeds Or a mix of fruits available	1 big bowl or 3 serving spoon	
4.	Sprouts	2 spoons of sprouts of Moong +2 spoons of Gram Boiled Chickpeas +few drops of Lemon +black salt + Sesame seeds	3 to 4 serving spoon	
5.	Salad	<sup>1</sup> / <sub>2</sub> Tomato + 1/2 Onion+ <sup>1</sup> / <sub>4</sub> Cucumber+ 2tsp chopped Coriander + 3 tsp ChoppedSpinach+ 2 TSP Beet Root +1 tsp Oliveoil+ 1 tsp Flex seeds	3 to 4 serving spoon	
6.	Soaked black gram or dry roasted chana + Gud or Jaggery	3 tsp Black Lentil or dry roasted Chana + 2 Tsp Jaggery	2 serving spoon full of mix	

#### **LUNCH BOX- SECRETS FOR LITTLE CHEFS**

#### Healthy cheesy chat--

#### **Ingredients Required:**

- 2 hard-boiled potatoes cut as finger fries
- Half cup Kabuli chana salted boiled
- Half cup paneer cut into cubes
- Half cup shredded cheese
- Half cup ball pepper (yellow & red)
- Half cup tomatoes
- Half cup onions finely chopped
- 1 tbsp oregano, 1 tbsp chili flakes
- Tomato sauce--as per taste
- Salt (as per taste)



#### Method:

- Take a bowl and mix all the ingredients with sauce and salt in it
- Spread the bell peppers, tomatoes, green chilies (optional), and onions over the mixture
- Sprinkle the oregano, chili flakes, salt, and shredded cheese over it
- Pre-heat the oven for 5 minutes
- Put the plate inside the oven and wait for 3 minutes till the cheese melts
- Serve your healthy hot cheesy chat.

#### **TONGUE TWISTERS**



Important days of the month				
5 September	Sunday	Teachers' Day (Dr. Radhakrishnan's birthday)		
8 September	Wednesday	World Literacy Day		
14 September	Tuesday	Hindi Diwas		
15 September	Wednesday	Engineer's day in India		
14 September	Tuesday	World First Aid Day		
23 September	Thursday	International Day of Sign Languages		

#### COMMUNICATION

- We would like to draw your attention to a few important points that can help to imbibe a sense of responsibility, discipline, and regularity in your ward.
- Please go through the first few pages of the **almanac** as these pages provide a lot of handy information that you would find useful for the whole year. Kindly ensure that the student **information pages** in the almanac are duly filled. The photograph of the child must be in school uniform (summer uniform).
- The almanac is an important link between the school and home. It must be brought to school everyday. Go through it daily for any message for you. Remarks put down in the almanac should be
- Seen and countersigned regularly.
- In case of the child's absence from school, kindly ensure its to be filled in the leave record in the child's almanac. Please get the leave sanctioned well in advance if your ward is required to take leave on any working day. In case of medical reasons, leave extending to three or more working days must be supported with a medical certificate.
- The child must carry an extra set of dress in his /her bag every day.

#### **IMPORTANT INSTRUCTIONS**

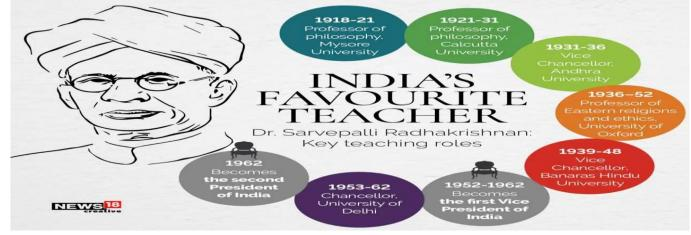
- If you wish to communicate with the school, the letter should be addressed to the Principal. Mention your child's name, class, and section admission number, address, and phone number, clearly on an A-4 size sheet.
- Please ensure that the child should wear I-Card daily, along with the school uniform.
- All students are expected to wear neat, clean, and proper school uniforms as specified.
- Always write your WARD'S NAME, CLASS/SEC, HOUSE, AND ADMISSION NO. on every belonging of your child.
- If the child is not well please do not send him/her to school (Not with any medicine also ), give them proper rest, love and care at home, and send them when they feel completely fit.

•

#### **EVENTS OF THE MONTH**

Day/ Date	Events		
Friday, September 2, 2022, to	Declamation- Animals(Nursery)		
Wednesday 14, 2022	Declamation- Delicious & Healthy Food(LKG)		
	Declamation- people who help us (UKG A & UKG B)		
	Declamation- Class 1 A & 1 B(Favorite Cartoon Character)		
	Declamation- Class 2 A & 2 B( Favorite Freedom Fighter)		
Monday, September 5, 2022	Teacher's Day		
Friday, September 9, 2022,	Baal Sangosthi (Nursery to UKG)		
Friday September 23,2022	Baal Sangosthi (Nursery to UKG)		
Friday, September 16, 2022,	Baal Sangosthi(class I)		
Friday, September 30, 2022,	Baal sangosthi (class II)		
Saturday, September 17, 2022	National Dance Day		
Saturday, September 24, 2022	РТМ-3		
Friday, September 30, 2022	Hurdle Race(Nursery to $2^{nd}$ )		

#### NOTE- ALL THE ACTIVITIES ARE SUBJECT TO CHANGE.



Signature of Class Teacher

Signature of Coordinator

Signature of Principal